Aspen Bench

Combining style, functionality and value. Aspen Bench is a modular desking system designed to meet the demands of today's modern offices.

Its adaptable design supports in-line, back to back and meeting table layouts, ensuring seamless integration into a variety of office plans.

Designed to balance simplicity with practicality, Aspen Bench delivers an uncluttered aesthetic that creates a sense of order and efficiency.



Features

Standard Features

- 25mm MFC rectangular tops
- Shadow gap between top and frame
- Scalloped tops
- Slim Steel frame with mitre joint end legs
- Inset Steel mid legs
- Levelling feet

Optional Extras

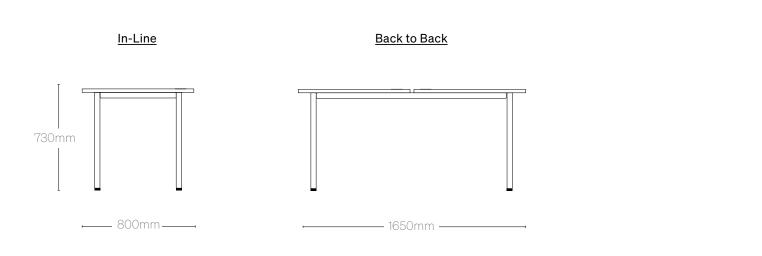
- Screens
- Monitor arms
- Cable baskets
- Cable spine
- Power modules

Performance Standards

This product has been designed to conform to the following standards and has been tested for type approval.

- BS EN 527-2: 2016 + A1:2019
- BS EN 527-1:2011
- BS EN ISO 9241-5:1999

Dimensions



MFC Top Shapes

In-Line

Rectangular Tops Widths. 1200 / 1400 / 1600 / 1800 mm Depth. 800mm

1 Person	

2 Person



3 Person

6 Person

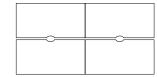


4 Person

Back to Back

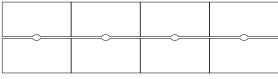
Rectangular Tops Widths. 1200 / 1400 / 1600 / 1800 mm Depth. 1650mm





2 Person

4 Person



8 Person

Finishes

MFC Top Finishes









Oak





Dark Rockford Hickory



Metalwork:

